



#### **GENERAL**

Fine quality sink bowl seamlessly formed of #20 gauge, type 304 (18-8) nickel bearing stainless steel. Self-rimming.

#### **DESIGN FEATURES**

Bowl Depth: 7-1/4" (PSRS(Q)3322), 7-1/2" (PSR(Q)2521 and PSR(Q)2522), 7-1/8" (all others).

Coved Corners: 1-3/4" vertical and horizontal radius.

Bowl and Faucet Deck Recess: 3/8" (PSR(Q)2522); 3/16" (all others) below outside edge of sink.

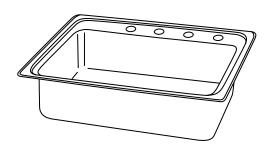
Finish: Exposed surfaces are polished to a lustrous highlighted satin finish.

Underside: Fully undercoated to dampen sound and prevent condensation. PSR(Q)2521 and PSR(Q)2522 are fully protected by heavy duty Sound Guard® undercoating.

#### **OTHER**

Drain Opening: 3-1/2".

NOTE: Unless otherwise specified, models with one, two, three or OS4 faucet hole option are furnished with 3 faucet holes as standard; models with choice of one, two, three, four or five faucet hole option are furnished with 4 faucet holes as shown.



Model PSR(Q)25214

These sinks comply with ANSI Standard A112.19.3M.

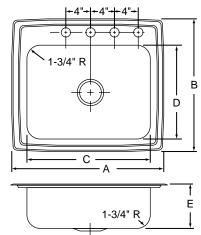


These sinks are listed by the International Association of Plumbing and Mechanical Officials as meeting the requirements of the Uniform Plumbing Code.

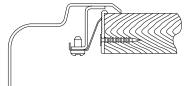
### **SINK DIMENSIONS (INCHES)\***

U-Channel Model	Quick-Clip® Model	Overall L W		Inside Bowl			Cutout in Countertop (11/2" Radius Corners)		No. of 11/2" Dia. Faucet Holes	Minimum Cabinet	Ship. Wt.
Number	Number	Α	В	С	D	E	L	W	4" Centers	Size	Lbs.
PSR1517	PSRQ1517	15	171/2	12	12	71/8	14 <sup>3</sup> /8	16 <sup>7</sup> /8	1, 2, MR2 or 3	18	8
PSR1716	PSRQ1716	17	16	14	10	71/8	16 <sup>3</sup> /8	15 <sup>3</sup> /8	1, 2, MR2, 3 or OS4	21	71/4
PSR1720	PSRQ1720	17	20	14	14	71/8	16 <sup>3</sup> /8	193/8	1, 2, MR2, 3 or OS4	21	10
PSR1722	PSRQ1722	17	22	13 <sup>1</sup> / <sub>2</sub>	16	71/8	16 <sup>3</sup> /8	213/8	1, 2, MR2, 3 or OS4	21	10
PSR1918	PSRQ1918	19	18	16	11 <sup>1</sup> / <sub>2</sub>	71/8	18 <sup>3</sup> /8	173/8	1, 2, MR2, 3 or OS4	24	83/4
PSR2219	PSRQ2219	22	19 <sup>1</sup> / <sub>2</sub>	18	14	71/8	21 <sup>3</sup> /8	18 <sup>7</sup> /8	1, 2, MR2, 3, 4 or 5	27	11
PSR2222	PSRQ2222	22	22	19	16	71/8	21 <sup>3</sup> /8	213/8	1, 2, MR2, 3, 4 or 5	27	12
PSR2521	PSRQ2521	25	21 <sup>1</sup> / <sub>4</sub>	21	15 <sup>3</sup> / <sub>4</sub>	71/2	243/8	205/8	1, 2, MR2, 3, 4 or 5	30	13
PSR2522	PSRQ2522	25	22	21	153/4	73/4	243/8	213/8	1, 2, MR2, 3, 4 or 5	30	133/4
PSR3122	PSRQ3122	31	22	28	16	71/8	303/8	213/8	1, 2, MR2, 3, 4 or 5	36	17
PSRS3322	PSRSQ3322	33	22	28	16	71/4	323/8	213/8	1, 2, MR2, 3, 4 or 5	36	16 <sup>1</sup> / <sub>4</sub>

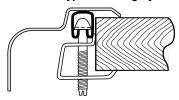
<sup>\*</sup>Length is left to right. Width is front to back.



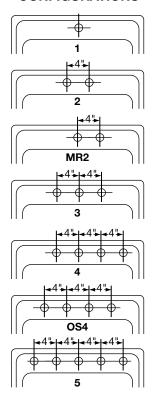
Quick-Clip® Mounting System



### **U-Channel Type Mounting System**



## HOLE DRILLING CONFIGURATIONS



# ALL DIMENSIONS IN INCHES, TO CONVERT TO MILLIMETERS MULTIPLY BY 25.4.

This specification describes an Elkay product with design, quality and functional benefits to the user. When making a comparison of other producers' offerings, be certain these features are not overlooked.

In keeping with our policy of continuing product improvement, Elkay reserves the right to change product specifications without notice.